

Approaches to State Pre-K Eligibility Policy: Considerations for Virginia Policy Makers

Lori Connors-Tadros, Ph.D. Project Director, Center on Enhancing Early Learning Outcomes Joint Subcommittee on the Virginia Preschool Initiative June 11, 2015



Overview

- What is a High Quality Program
- Access, Equity & Sustainability
- Approaches to Eligibility Policy
- Research on Risk Factors
- Considerations for Virginia



Critical Features of High Quality Programs

Investing in Our Future: The Evidence Base on Preschool Education (2013)

Developmentally Focused Instruction/Curricula

Intensive Job-embedded Professional Development

Regular Monitoring of Children's Progress to Inform Practice

TEACHER QUALIFICATIONS, GROUP SIZE, ADULT-CHILD RATIO



VPI Meets 6 of 10 Quality Benchmarks

State of Preschool 2014, Virginia Profile, National Institute for Early Education Research

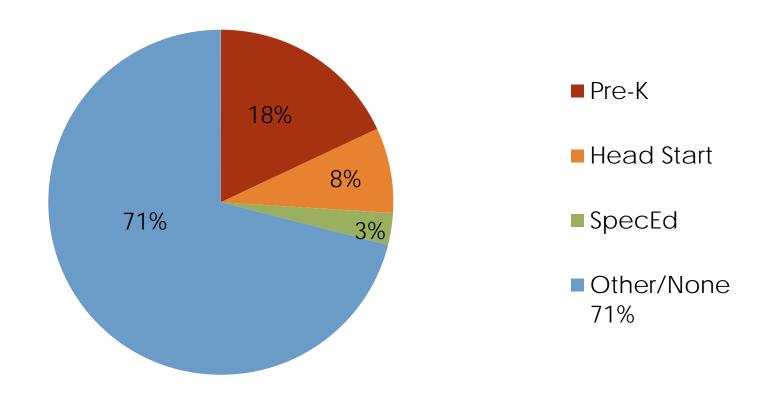
POLICY	STATE PRE-K BENCHMARK REQUIREMENT	DOES REQUIREMENT MEET BENCHMARK?
Early learning standards	ComprehensiveComprehensive	☑
Teacher degree	BA (public); HSD (nonpublic) ² BA	
Teacher specialized training	Early Primary, Elem Ed, ² Specializing in pre-K	₽
Assistant teacher degree	HSD or equivalent (public);CDA or equivalent No minimum degree (nonpublic) at least 1 support service	
Teacher in-service		TOTAL BENCHMARKS
3-year-olds		✓ MET
3-year-olds	1:10 or betterNA1:9	
Screening/referraland support services	Vision, hearing, immunizations ³ Vision, hearing, health; at least 1 support servic	
Meals	At least 1/day	
Monitoring	Other monitoringSite visits	



Access to Preschool in VA

State of Preschool 2014, Virginia Profile, National Institute for Early Education Research

VPI & Head Start Enrollment of 4 Yr Olds In VA





Access, Equity, and Sustainability

Eligibility + Recruitment + Selection + Enrollment + Attendance

- Low income children are less likely to participate in high quality PK and when they do, they benefit greatly
- However, low income children learn more in programs/classrooms that are economically diverse
- Eligibility Policy must work in tandem with program guidance to avoid unintended consequences



National Overview of State Pre-K Eligibility Policy

Of the 53 programs profiled:

- 17 (32%) have no eligibility requirements beyond age
- 28 programs (58%) use low-income status to determine eligibility
- 21 programs (40 %) report that age is the only enrollment factor
- Five (9%) programs reported that income was the only risk factor used for eligibility.



Income And Other Risk Factors

35 programs identify other risk factors, plus income.

- In 9 programs, children must meet a designated number of risk factors in addition to income
- In 19 programs, income counts as 1 risk factor
- The average program considers 5 risk factors
- 3 risk factors were used by more than half of the programs:
 - homelessness or unstable housing;
 - disability or developmental delay of the child; and
 - non-English speaking family.



State Approaches to Eligibility Policy

- Individual Family Risk Factors eligibility for the program is based on individual characteristics of the family/ child.
- Geographic Risk Factors based on specific risk factors of residents in that jurisdiction
- Hybrid Model- Certain % served must meet income eligibility; other risks considered



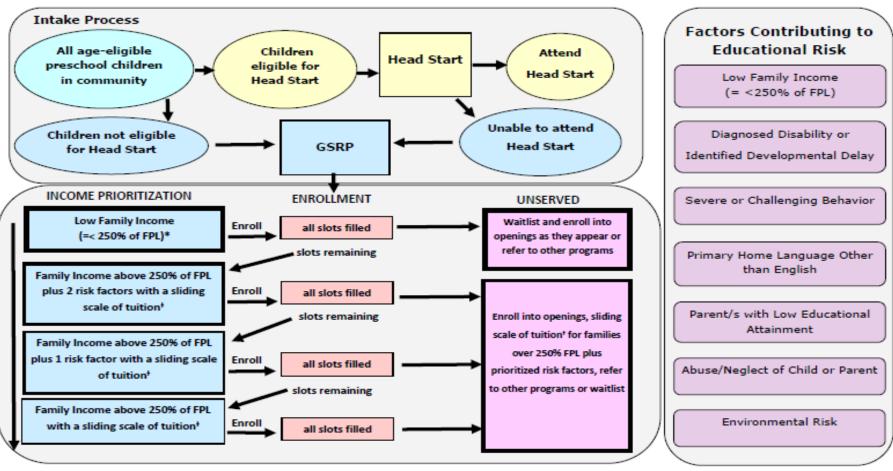
Tennessee: Individual Risk Factors

- Income eligibility is first priority; other risk factors are considered when space is available.
- <u>Tier 1</u>: Economically disadvantaged, as based on income levels set annually by the Department of Health and Human Services.
- <u>Tier 2</u>: "Students with disabilities, students identified as English Language Learners (ELL), students in state custody, or those identified as educationally at-risk due to abuse or neglect."
- Tier 3: If space is still available after serving children in Tiers 1 and 2, children who meet age and eligibility requirements set by the respective Community Pre-K Advisory Council (C-PAC) may be enrolled.



Michigan: Individual Risk Factors

Eligibility and Enrollment



^{*}Each child's household income is ranked from lowest to highest and divided into quintiles based on how far child's household income is below 250% of FPL, and then enrolling children in the quintile with lowest household income before enrolling children in the quintile with the next lowest household income.

A maximum of 10% of enrolled children may be from families above 250% of FPL. These families must pay tuition calculated on a sliding scale based on family income. November 2013



North Carolina: Hybrid Approach

- 80% of children in a program must meet income and age requirements
- 20% of county's "slots" can be above income if they have one of the following risk factors:
- Child disability or developmental delay;
 Non-English speaking family members; Risk that child will not be ready for kindergarten;
 Parental active military duty; Chronic health condition and/or child has as IEP



Geographic Risk Factors

- Often driven by court orders:
- New Jersey Former Abbott Preschool
 Program only certain districts eligible
- Texas -- based on numbers of eligible children in a district
- South Carolina based on percent of FRL in a county and rural counties



Risk Factors With Strongest Research

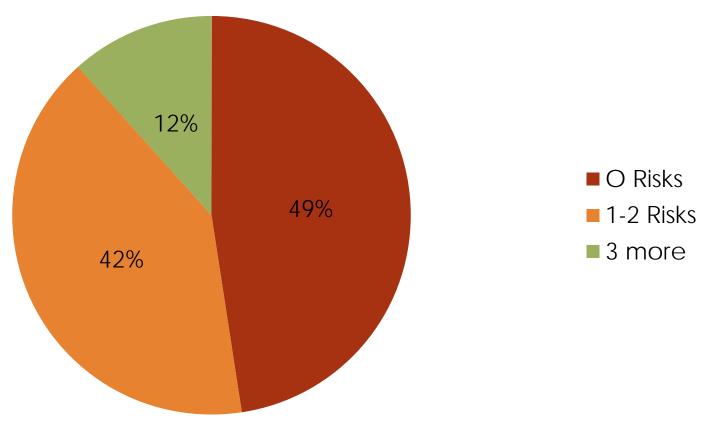
- children of teen parents
- living in poverty or deep poverty
- low maternal education
- homelessness or housing instability
- involvement with child welfare
- child with disabilities
- limited-English-speaking households
- migrant or seasonal families



VA's Preschool Children & Risk

Improving the Odds for Young Children, National Center for Children in Poverty (2013)

Exposure to Multiple Risk Factors

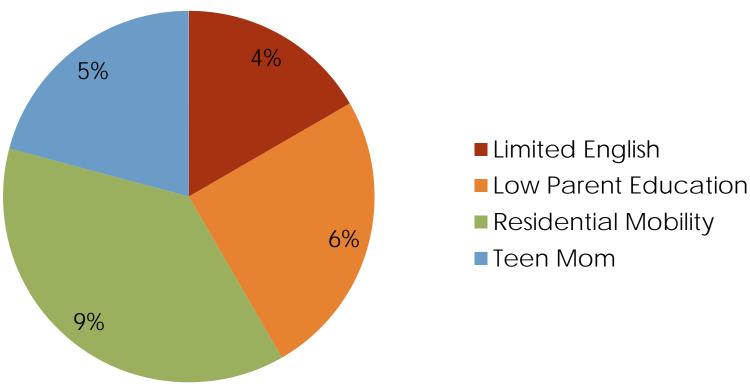




VA's Families with Preschool Children & Risk

Young Child Risk Calculator, National Center for Children in Poverty, 2013

Preschool Children Experiencing Risk Factors and Low-Income





Considerations for State Policy

- What individual factors have the strongest research evidence for placing children at risk?
 - Consider role of clustering of risk factors from child, family, community perspective
- What are the options for weighting or ranking risk factors that represent the greatest needs of VA's children and families?
 - Assigning greater weight (points) to factors that place children at greatest risk
- What is the optimal "number" or combination of risk factors that would result in the greatest likelihood of serving the most vulnerable of VA's children?
 - Consider the impact on program staff and families for documenting risk factor and utilize state/county data where possible



Considerations, continued

- Which approaches to eligibility balances the goals of serving the most vulnerable children while considering the peer effect on children in classrooms?
 - Mixed income classrooms ameliorate impact of low resourced families or communities
- How can VA balance statewide eligibility priorities with local flexibility?
 - Hybrid models or weighting of some risk factors allow flexibility to meet local needs
- What capacity is needed to implement eligibility policy effectively?
 - Very critical to success of policy and to "do no harm" to children and families; staff and organizational capacity is impacted by the complexity of policy and level of proof required for income and other risk factors.





Contact Information: Lori Connors-Tadros Itadros@nieer.org

