




Overview of Select HHR Issues

The Honorable William A. Hazel, Jr., M.D. May 17, 2017
Joint Subcommittee on HHR Oversight

HHR GOVERNANCE



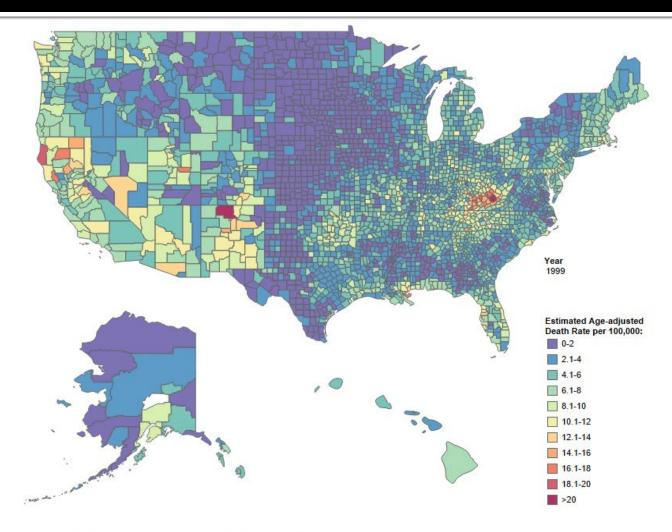
We cannot solve our problems with the same thinking we used when we created them.

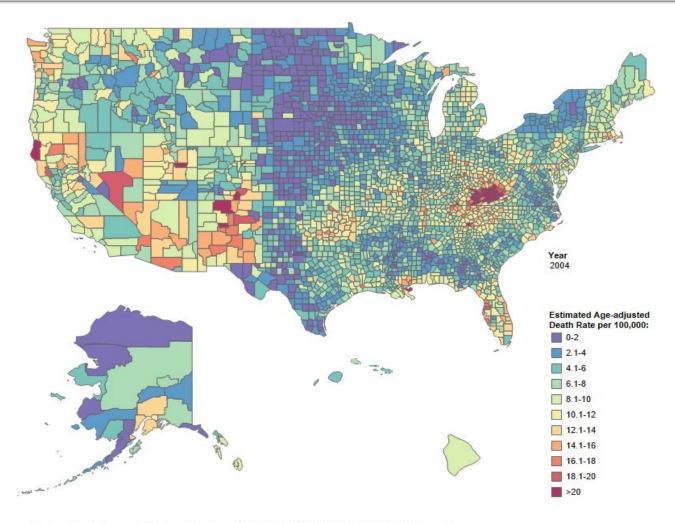
Albert Einstein - www.quoteikon.com

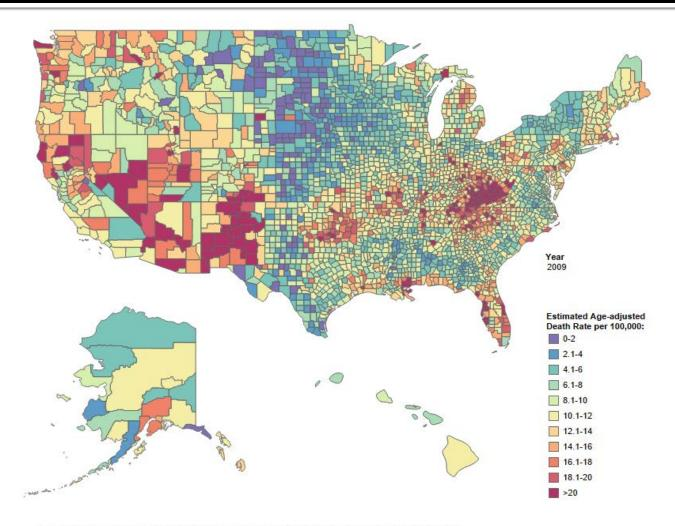
Silos come in many forms...

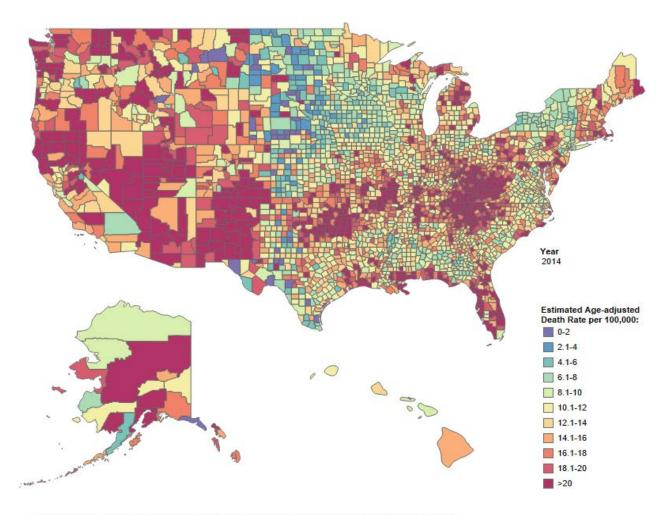


- Policy
- Funding
- Workflow
- People



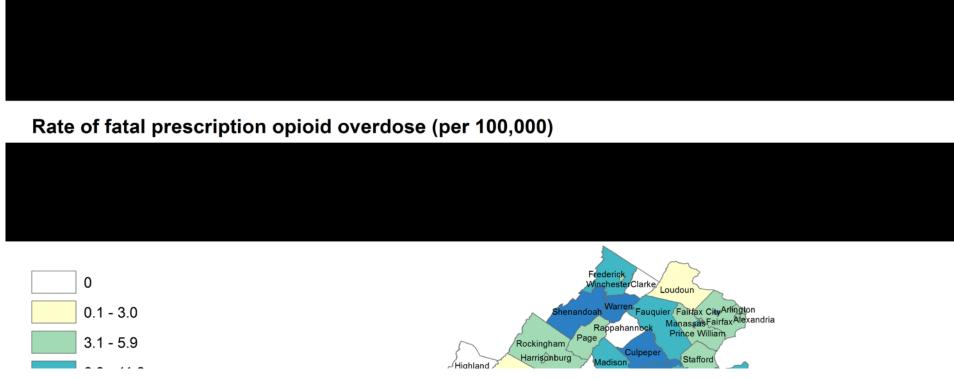






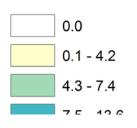
Designed by L. Rossen, B. Bastian & Y. Chong. SOURCE: CDC/NCHS, National Vital Statistics System.

Virginia Rx Opioid Overdose Rate



Virginia Heroin/Fentanyl Overdose Rate



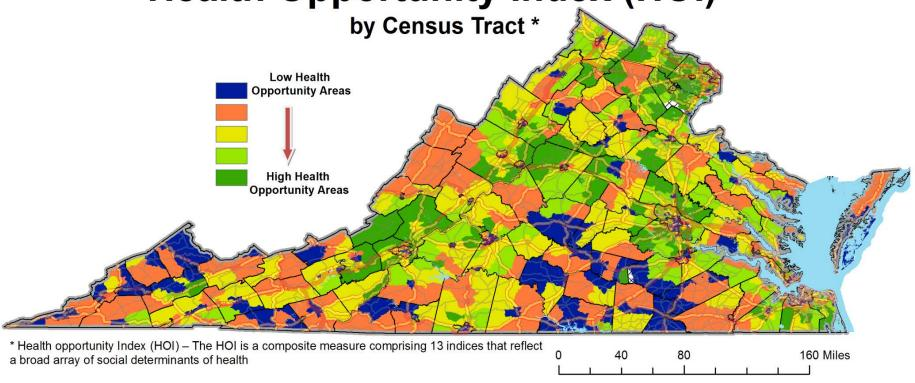




Health Opportunity Index

Virginia

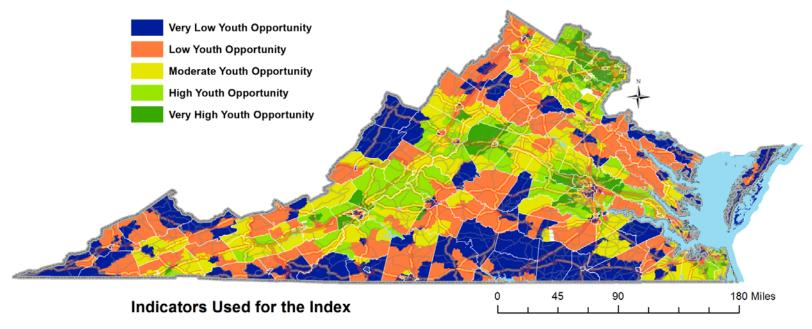
Health Opportunity Index (HOI)



Youth Well-Being Index

Virginia Youth Well-Being Index

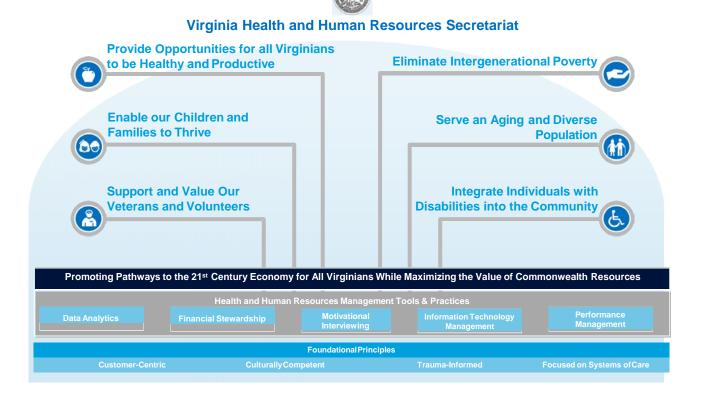
by Census Tract



- 1. Crime Index
- 2. Family Stability
- 3. Children in Poverty (Income)
- 4. Housing Quality

- 5. Primary Care Access
- 6. Psychiatric Access
- 7. Early Education (Pre-School Enrollment)
- 8. Population Density (Urban/Rural Divide)

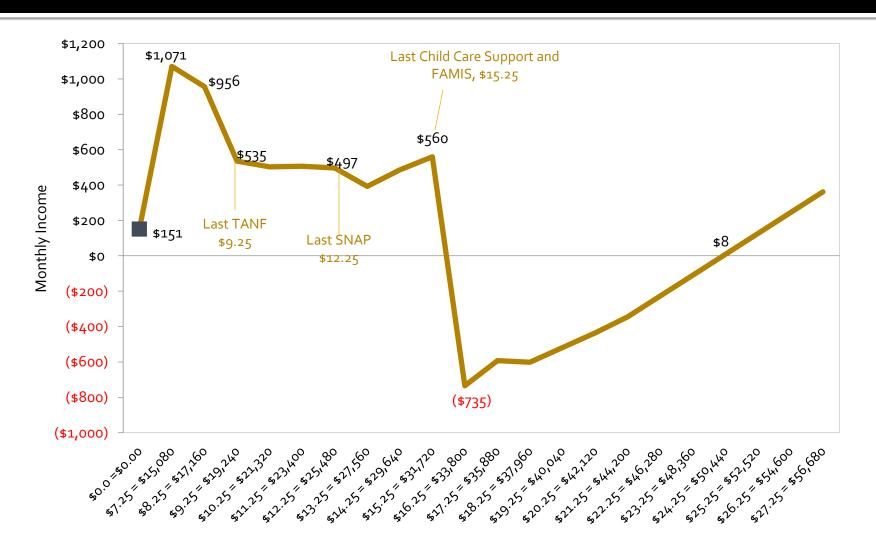
HHR Secretariat Goals



Reality: Issues Cross Agencies and Secretariats

- Transition Issues
 - Mental Health
 - Opioid and Heroin Overdose Epidemic
 - Department of Justice Settlement
 - Homelessness
 - Children's Cabinet
 - Plan for Well-Being
- Human Resource Issues
- Information Sharing

Benefits Interaction, City of Richmond



A Familiar Analogy

It is increasingly rare that the issues we face fit neatly within an agency or secretariat.



Data Sharing as a Tool to Monitor Programs

- 2.66 million people were enrolled or listed in Child Protective Services, Foster Care, Food Stamps, Medicaid and TANF in a recent program year.
- 35 percent of enrollees (929,260) were in two or more of these programs.
- 10 percent show up in three or more of these programs.

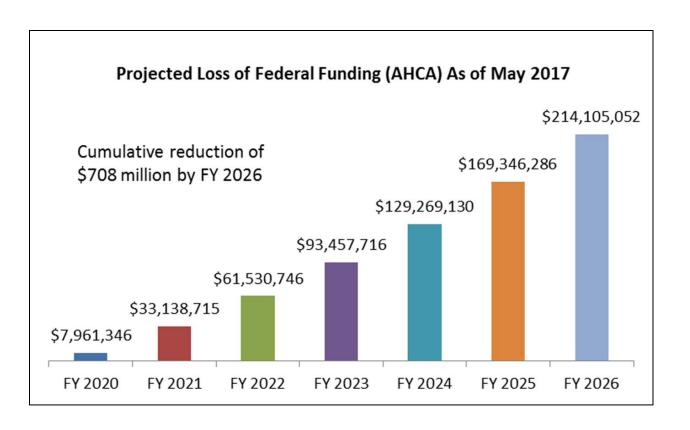
Source	No. of Members	# of Members with Overlaps	% of Members with Overlaps	Count		Count in FC	% in FC	Count in FS	% in FS	Count in MA	% in	Count in TANF	% in TANF
CPS	47,403	31,256	66	47,403	100	503	1	26,759	56	29,893	63	7,291	15
FC	2,553	2,366	93	503	20	2,553	100	979	38	2,288	90	325	13
FS	1,211,982	853,134	70	26,759	2	979	0	1,211,982	100	844,697	70	111,711	9
MA	1,283,516	855,060	67	29,893	2	2,288	0	844,697	66	1,283,516	100	109,435	9
TANF	117,293	116,703	99	7,291	6	325	0	111,711	95	109,435	93	117,293	100

Medicaid

- What has been done: MIRC reforms, ARTS benefit, waiver redesign, GAP
- What is underway: MLTSS and BH to managed care
- What happens under per capita caps: inability to innovate

Reduced Funding = Difficult policy choices

- Flexibility needed
- Innovation lost



Behavioral Health: Reforming the System

System of Pieces: State operated hospitals, locally governed CSBs, private providers

- Reform must consider the system's multiple parts
- Align with what exists
- Cannot fix problems in state system as a "one-off" solution must be comprehensive

What is working

Ownership + dedicated leaders + funding

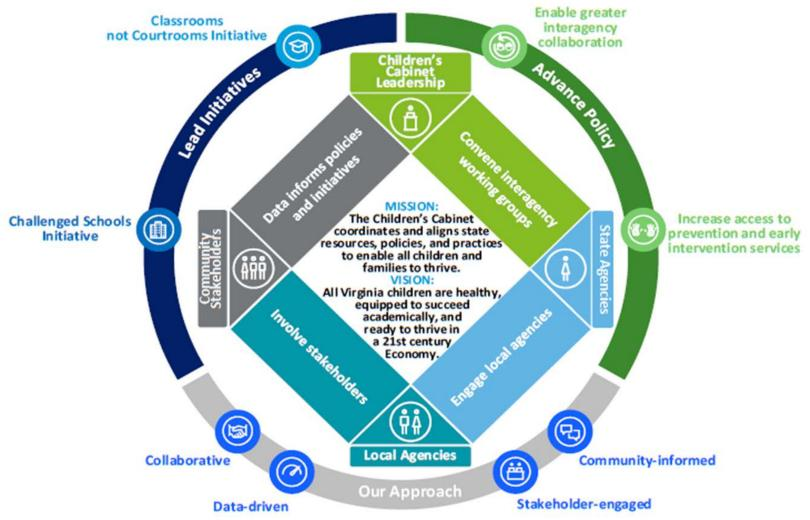
Homelessness

- Opioid and Heroin Overdose Epidemic
- Behavioral Health
- Children's Cabinet Petersburg initiative

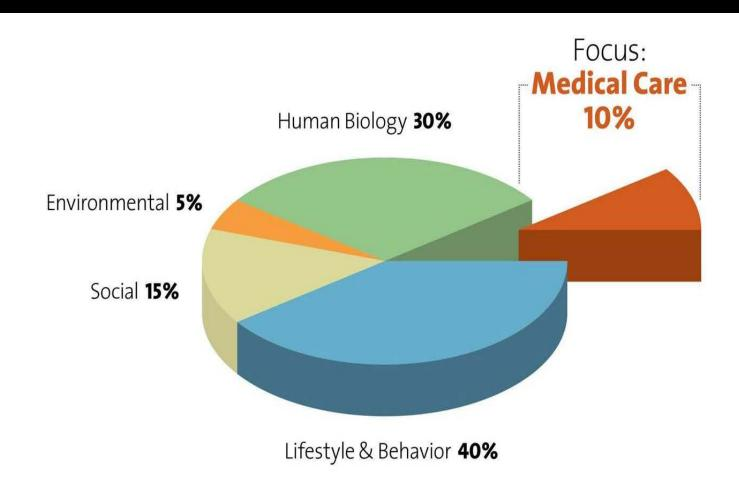
Addiction Policy Framework

- Harm reduction until treatment is available and accepted
- Treatment for those who are addicted
- Prevention through reducing the supply of legal opiates
- Prevention through tracking and reducing the supply of illegal opiates
- Culture changes in 3 areas

Children's Cabinet



What Impacts Health and Health Outcomes?



Questions?

